

Data Collection and Reporting for MOM Initiative

Karen Fugate MSN RNC-NIC, CPHQ

Partnering to Improve Health Care Quality for Mothers and Babies

Presentation Objectives

- IRB and Data Use Agreements
- Baseline Data Collection and Submission
- Prospective Data Submission
- Sample reports
- Questions



IRB Review—Human Subjects Research

- MOM Initiative has been officially designated as NOT human subjects research by USF IRB.
- Each hospital should determine whether review and approval by your hospital IRB is necessary.
- For copies of IRB determination letter, the approved protocol, and related materials: fpqc@health.usf.edu



Data Use Agreements

- Please have your legal department review
- Have an authorized hospital official sign and submit Deadline is May 18th!
- FPQC will counter-sign & return for your hospital records
- You cannot submit data until DUA is signed



Data Reports

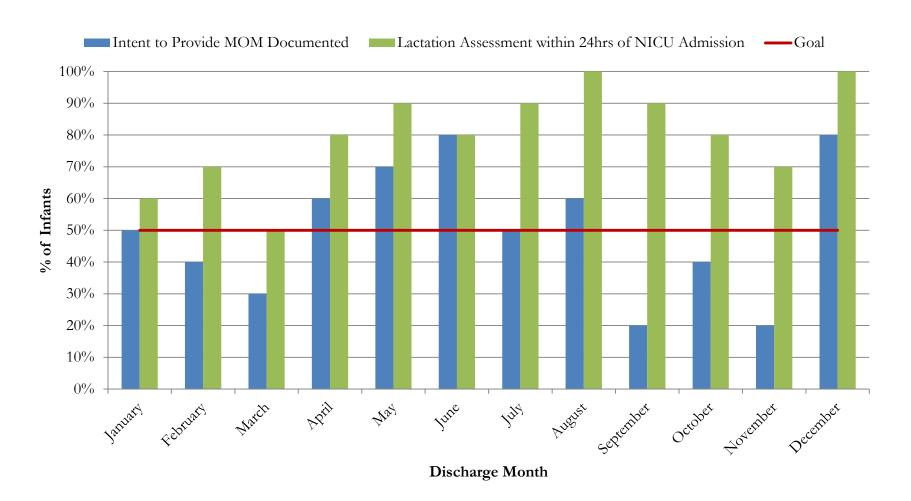
- Data reports are based on "discharge month" or "discharge quarter"
- Monthly reports contain your NICU's data only
 - Combo run, bar, stacked bar
 - We will help with interpreting reports
- Quarterly reports are box and whisker graphs comparing your NICU to the rest of the collaborative
- "NA" data entries are removed from denominator for each specific measure
- Reports will be sent on 15th of each month for data submitted as of the 1st of the month
- Goals TBD





Intent to Provide MOM Documented and Lactation Assessment within 24hrs of NICU Admission

Process Measures 1 & 2

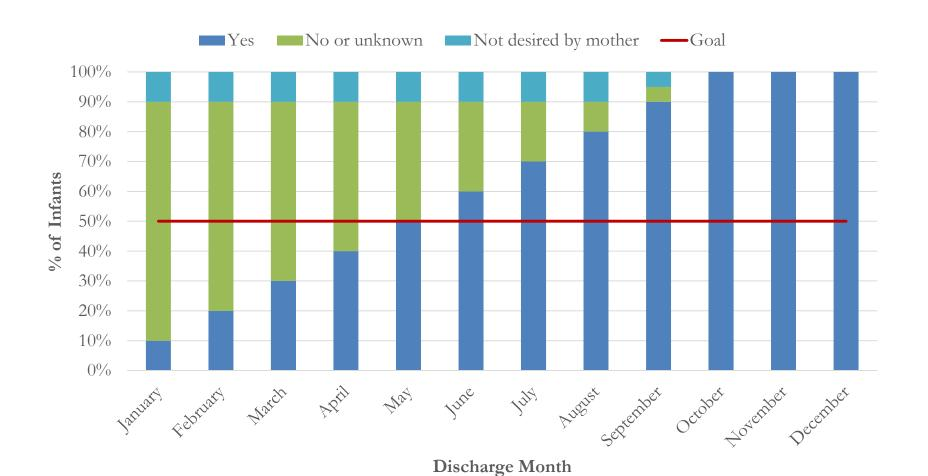






Non-nutritive BF Documented

Process Measure 6

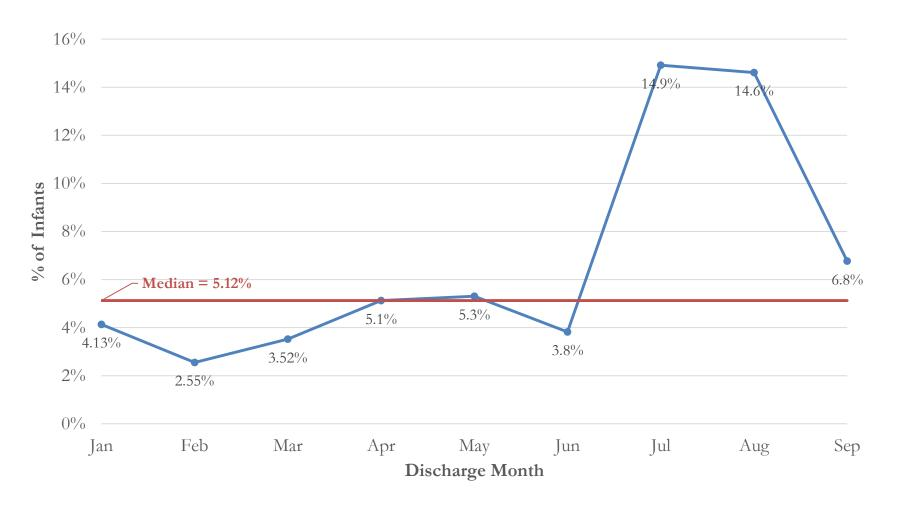






MOM Volume $\geq 500 \text{ ml/day on DOL } 14$

Outcome Measure 1

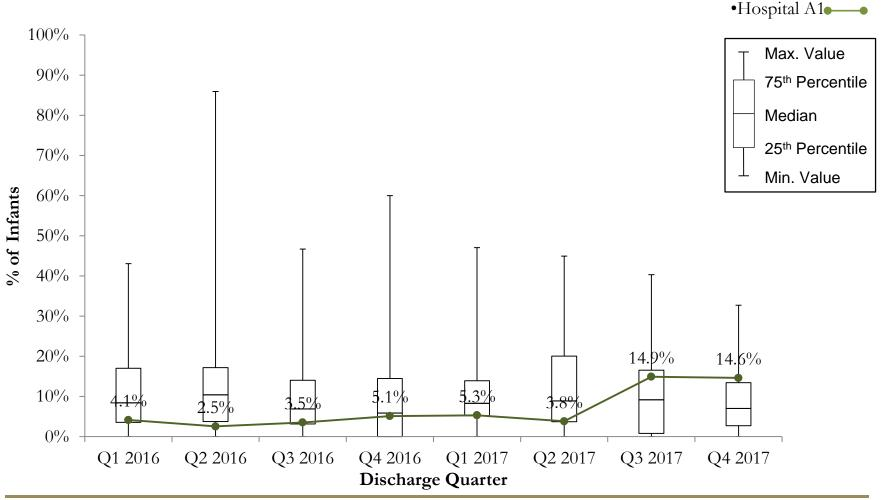






≥ 50% of Feeding Volume Comprised of MOM at Infant Initial Disposition Quarterly Report

Outcome Measure 2







Suggestions to Facilitate Rapid Cycle Improvement

- Create your own Excel database
 - You must still submit data on-line
- At the very minimum, to reconcile monthly data entry, you must keep a log of:
 - MRN (or other patient identifier)
 - Admit and Discharge date
 - Study ID number assigned

 start with "001" and
 number consecutively

Study #	MRN	Admit	Dischage	
001	10023658	20-Mar-16	30-Apr-16	
	10023689	25-Mar-16		
	10023700	1-Apr-16		
002	10023802	10-Apr-16	1-May-16	
	10023900	23-Apr-16		
	10023906	1-May-16		
	10023103	5-May-16		
	10024001	12-May-16		

Example minimal data log



Baseline Data Collection & Submission

Baseline Data Collection

- Collect data month of June 2016
- Last 15 infants discharged as of April 30, 2016
- May not be able to find all data elements
- Great opportunity to identify documentation needs

Baseline Data Submission

- On-line data entry link sent when DUA completed
- Submit data by July 1, 2016
- Baseline data reports sent by Aug 1, 2016





Prospective Data Collection

- Data collection starts for infants discharged as of July 1, 2016
- "Rolling" data submission
 - Submit when infant is discharged, expired, or transferred out
 - Once transferred out, you do not have to follow baby as you have no control over another facility's practice
- Hospitals will receive monthly data report by 15th of each month
 - Report will include data submitted through the 1st of each month
- FPQC will contact Data Team Lead if no data submitted by the Ist of the month





Inclusion and Exclusion Criteria

- Inclusion
 - BW ≤ 1500 grams AND no contraindication to providing MOM (HIV, select medications)
- Exclusion
 - Sexpired or transferred out at ≤ 24 hours of life
 - Transferred in at > 7 DOL



Data Collection Sheet

- MOM data collection sheet – in your packet
- Data collection sheet is chronological to facilitate record review
- Data definitions are on back of data collection sheet

Study ID #:	
PQC Mothers Own Milk (MOM) Initiative Data Collection Sheet	

Complete for those who have BW \leq 1500g.

Do not complete for infants where MOM is contraindicated, expire/transferred out at \leq 24 hours, or transferred in at \geq DOL 7.

Sex	□ male □ female □ ambiguous	Gestational age		weeks days	Maternal ethnicity	□ Hispanic □ Non- Hispanic □ unknown		ernal ce	□ B □ A	Thite lack sian other nknown
	of birth DD/YY)	/	/	Growth para			HC:	d%ile: □ yes		grams no em no
provide (If "no",	er intend to MOM no further n is required)	□ yes		Intent to provide MOM documented		□ yes □ no				
w/in 2	assessment 4 hours to your NICU	□ yes Availability of hospital grade pump at maternal discharge		□ yes □ NA □ no or unknown						
	umping HOL	□ yes □ no or unkno	wn			ty of MOM HOL	OM pes no or unknow		wn	□ NA
	ritive BF nented	□ yes □ no or unknor □ not desired b		□ NA er		in (S2S) care OL 10 yes no or unknown not desired by r			□ NA other	
		DOL 7 DOL 14 DA I		DOL 28	NA Day of Infant Initial Dispositi					
	ped volume nl/day	□ yes □ yes □ yes □ yes □ no or unknown □ no or unknown								
MOM feed		ml	ml ml		ml		ml			
	milk feeding	ml		ml		ml		ml		
Formula fee	ding volume	ml			ml			ml		ıl
initial di	finfant sposition DD/YY)	/ / discharged home transferred out expired		Growth parameters at infant initial disposition		Weight: gram <3 rd %ile: yes no HC: cm <3 rd %ile: yes no		em		
	e BF w/in 7 al disposition	□ yes □ no or unknown □ not desired by mother □ NA		Any NEC		□ yes □ no				
Notes:										

All data allowed to this decimal exists to the contract and the second second second second second second second



Data Collection: Basic Rules

- Select "NA" if infant is transferred, discharged, or expires prior to data collection time-point
 - If "NA" is selected, infant will be removed from denominator for the specific measure ONLY
- Make every effort to determine measure before selecting "No" or "Unknown"
 - "Unknown" = documentation opportunity
- Study ID# start with 001 beginning with baseline data
 - Baseline data Study ID# should be 001-015





Demographics & Intent

- Shaded in gray
- Required of all infants meeting inclusion and exclusion criteria regardless of intent
- If intent is answered "no", database will prompt you to stop and submit

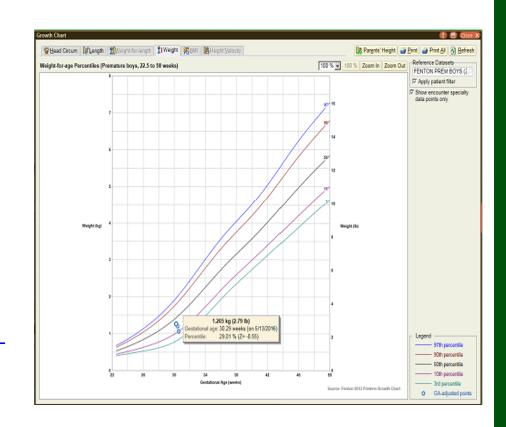
Study ID #: FPQC Mothers Own Milk (MOM) Initiative Data Collection Sheet Complete for those who have $BW \le 1500g$. Do not complete for infants where MOM is contraindicated, expire/transferred out at ≤24 hours, or transferred in at >DOL 7. □ male Maternal □ Non-Gestational Maternal □ female □ Asian Hispanic □ ambiguous □ Other gram <3rd%ile: □ no Date of birth Growth parameters at (MM/DD/YY) HC: cm Does mother intend to provide MOM Intent to provide MOM (If "no", no further □ no - stop □ NA w/in 24 hours hospital grade pump □ no or unknown f admission to your NICU at maternal discharge пNA Availability of MOM □ no or unknown □ no or unknown □ yes Non-nutritive BF Skin-to-skin (S2S) care □ no or naknowa documented □ not desired by mother □ not desired by mother Day of Infant DOL7 DNA DOL 14 DNA DOL 28 MOM pumped volume ≥ 500 ml/day no or unknown □ no or unknows □ no or unknowr MOM feeding volume Donor human milk feeding Formula feeding volume orams <3rd%ile: □ yes Day of infant □ no □ discharged home Growth parameters at initial disposition □ transferred out infant initial disposition MM/DD/YY) HC: □ expired <3™%ile: □ yes □ no □ no or unknown Any nutritive BF w/in 7 Any NEC days of initial disposition not desired by mother Пео



All disabilities of the design of the first of the contract of

< 3rd %ile Fenton Growth Chart

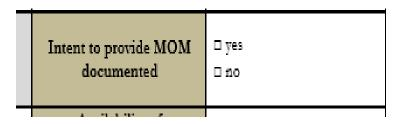
- Birth and initial disposition
- If <3rd %ile on admission, will not count in total <3rd %ile at initial disposition
- Fenton (2013) for preterm boys OR girls
- Many EMRs have capability of plotting
- Can download from http://ucalgary.ca/fenton/201 3chart
- Also has PediTools link and link to free i-Phone application





Data Definition/Collection

- Education on benefits provided and documented
- Lactation assessment w/in 24hr of admit to your NICU
 - Does not require IBCLC
 - Includes:
 - I. Pumping frequency and technique
 - 2. breast comfort while pumping
 - 3. review pumping log
 - 4. Plan for pump at discharge

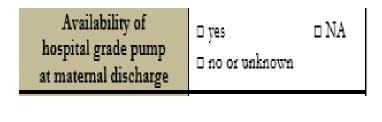


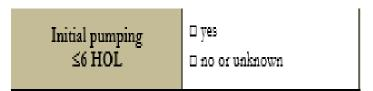
Lactation assessment w/in 24 hours of admission to your NICU	□ yes □ no
--	---------------



Data Definition/Collection

- Availability of pump at discharge
 - Maternal discharge
- Initial pumping ≤ HOL 6
 - EMR or interview
- Availability of MOM ≤72 HOL
 - EMR or interview





```
Availability of MOM ☐ yes ☐ NA ☐ no or unknown
```



Data Definition/Collection

- Non-nutritive breastfeeding documented
 - "dry" breastfeeding
- Skin-to-skin care ≤ DOL 10
- Any nutritive BF w/in 7 days of initial disposition
 - Observation or test wght
- Any NEC
 - VON definition

Non-nutritive BF
documented

□ yes
□ no or unknown
□ not desired by mother

Skin-to-skin (S2S) care
≤DOL 10

□ yes
□ NA
□ no or unknown
□ not desired by mother

Any nutritive BF w/in 7
days of initial disposition

□ yes
□ no or unknown
□ not desired by mother
□ NA

Any NEC □ yes □ no



Data Definitions: Pumping/Feeding volumes

- DOL 7, 14, 28
 - Pumped volume refers to 24hr volume from midnight to midnight
 - "Feeding volume" refers to 24hr volume of each feeding substrate from midnight to midnight. Report will reflect % of total.
 - Enter "0" if substrate not fed at all
 - Enter all "0s" if NPO
- If "NA" selected for DOL 7, 14, or 28, database will skip to next measure no column entry.
- Always complete "initial disposition" column
 - Discharge to home 24hr volume of each substrate
 - If expired or transferred out, enter maximal enteral feeds achieved during NICU stay

	DOL 7 🗆 NA	DOL 14 = NA	DOL 28 🗆 NA	Day of Infant Initial Disposition
MOM pumped volume ≥ 500 ml/day	□ yes □ no or unknown	□ yes □ no or unknown	□ yes □ no or unknown	
MOM feeding volume	ml	ml	ml	ml
Donor human milk feeding volume	ml	ml	ml	ml
Formula feeding volume	ml	ml	ml	ml





Partnering to Improve Health Care Quality for Mothers and Babies

Data Collection Portal Walk-Through



Questions?

Partnering to Improve Health Care Quality for Mothers and Babies



Partnering to Improve Health Care Quality for Mothers and Babies

THANK YOU!